


Technical Drawing & FAQ Data Sheets



R: 200217 Ver No. 1.0 Feb 2020

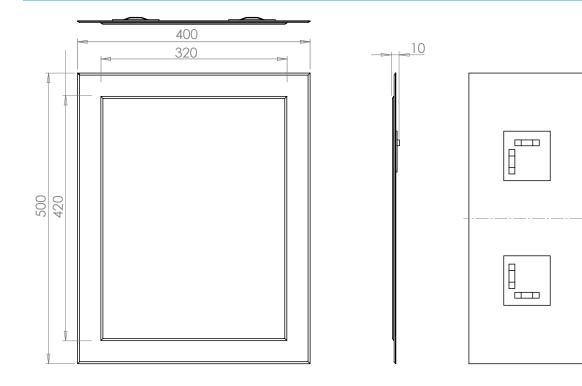
HiB recommend you receive the product before commencing with installation as all sizes and measurements are approximate. HiB try and ensure all measurements are as accurate as possible.

120

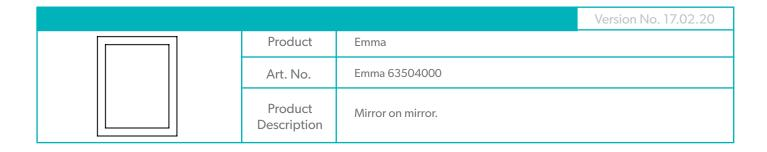
100

In the interest of continuous product development, HiB reserves the right to alter specification as necessary. E & OE.

Emma Art no. 63504000



Emma 50 x 40cm



Question	Answer
Nett weight (kg)	2.6kg
How long is the warranty?	5 years from date of purchase on silvering coating on mirror
Does Emma have illumination?	No
Does Emma have any electrical components?	No
What orientation can the mirror be hung?	Portrait and Landscape

HiB recommend you receive the product before commencing with installation as all sizes and measurements are approximate. HiB try and ensure all measurements are as accurate as possible.

In the interest of continuous product development, HiB reserves the right to alter specification as necessary. E & OE.